DRILL CHUCKS

SERIES 319:



Superior Import

These chucks, robust in design, have great precision. All parts subject to wear are hardened for high accuracy and long life. Each chuck supplied with a key.



Tel: 201-518-8461 / Fax: 201-596-3427 650 Huyler St / So. Hackensack, NJ 07606 USA

BALL BEARING KEY TYPE SUPER CHUCKS

SERIES 319:





Suitable for heavy duty drilling use. Anti-thrust bearing increases clamping capacity. All parts hardened and precision ground.

Capacity	Taper	Order No.	Price
1/32 - 3/8	J.T.2	3192420	
1/32 - 1/2	J.T.3	3193230	
1/32 - 1/2	J.T.6	3193260	
1/32 - 3/4	J.T.4	3194840	
3/16 - 1	J.T.5	3196450	

HIGH PRECISION - HEAVY DUTY

PRECISION DRILL CHUCKS

Taper

J.T.1

J.T.2

J.T.6

J.T.3

J.T.3

J.T.4

J.T.33

SERIES 319:

Capacity

1/64 - 1/4

1/32 - 3/8

1/32 - 1/2

1/32 - 1/2

1/32 - 5/8

3/64 - 3/4

3/16 - 1-1/32

LIMITED QUANTITIES

KEY TYPE

Model No.	Capacity (inches)	Chuck Taper No.	Order No.	Price
K5-0	1/64-5/32	0J.T.	859405	
K6-1	1/64-1/4	1J.T.	859410	
K7-1	1/64-5/16	1J.T.	859415	
K10-2	1/32-3/8	2J.T.	859420	
K10-33	1/32-3/8	33J.T.	859425	

7403233

7403260

7404030

7404830

7406440





Model No.	Capacity (inches)	Chuck Taper No.	Order No.	Price
K13-2	1/32-1/2	2J.T.	859440	
K13-6	1/32-1/2	6J.T.	859435	
K13-33	1/32-1/2	33J.T.	859430	
K16-3	1/32-5/8	3J.T.	859445	
K25-5	3/16-1	5J.T.	859455	

DRILL CHUCK KEYS

SERIES 733:



- Soft steel handles limit the potential for dangerous fracturing under excessive load.
- Self-ejecting models with spring-loaded ejectors ensure key disengagement after tightening.

Model No.	Pilot Size	Order No.	Price
K0	1/8	3637	
KOM	1/8	3639	
K1	5/32	3641	
K1M	5/32	3643	
K2	1/4	3649	
K3	5/16	3651	
K3C	5/16	3653	
S-K3C*	5/16	2948	
K4	3/8	3655	
K5	7/16	3657	
K7	7/32	3659	
K30	15/64	3664	
K32	1/4	3666	
KK	9/32	30052	
S-KK*	9/32	3157	
KG1	1/4	14273	
KGA	1/4	3605	



DRILL CHUCK KEYS

SERIES 653:

Model	"JACOBS" Key	Order	Price
No.	Equivalent	No.	
DCK0 DCK1 DCK30 DCK2 DCK32 DCK3 DCK4 DCK7	K0 K1 K30 K2 K32 K3 K4	6530000 6530001 6530030 6530002 6530003 6530003 6530004 6530007	



WEDGE SETS

SERIES 733:



For removing taper mount chucks from arbor or spindles.

Set No.	Used on JACOBS Taper No.	Order No.	Price
#1 Wedge Set	1JT	13266	
#2 Wedge Set	2JT	13267	
#3 Wedge Set	3JT	13268	
#6 Wedge Set	6JT & 33	13270	



^{*}Self-ejecting



Model No.

C13L JT2

C13L JT6

C13L JT33

C16L JT3

C19L JT3

DRILL CHUCKS SERIES 269:



Industrial Heavy Duty Drill Chuck

For Stationary and Portable Drilling Machines

- Specially designed for stationary drilling, turning, milling and wood working machines.
- The one-piece gear ring and sleeve eliminate the possibility of teeth breaking.
- The jaws, gear ring and body are all totally hardened to avoid wear and lengthen the life of the drill chuck.
- Fits tools of up to 19mm (3/4") in diameter.
- Machine fitting via Jacobs tapers.
- Wide range of accessories to fit the drill chuck to any type of drilling machines.

3 JT



Capacity	Mount Jacobs	Key	Order No.	Price		
1/32-1/2"	2 JT	K3	2690200			
1/32-1/2"	6 JT	K3	2690201			
1/32-1/2"	33 JT	K3	2690202			
1/32-1/2"	3 JT	K3	2690203			

2690204

Ball-Bearing Heavy Duty Drill Chuck

For Production Drilling Equipment

- Drill chuck with key for industrial applications that require the toughest machining conditions.
- Equipped with ball bearings to reduce friction in the tightening mechanism and provide a better grip on the drill shaft.
- All the pieces are hardened and ground.
- The one-piece gear ring and sleeve eliminate the possibility of teeth breakage.
- Fits tools up to 25mm (1"). Machine fitting via Jacobs tapers.



	Model No.	Capacity	Mount Jacobs	Key	Order No.	Price
Γ	C375BB	1/32-3/8"	2 JT	K32	2690205	
١	C500BB	1/32-1/2"	3 JT	K3	2690206	
١	C625BB	1/32-5/8"	3 JT	K4	2690207	
١	C750BB	1/32-3/4"	4 JT	K4	2690208	
L	C1000BB	3/16-1"	5 JT	K5	2690209	

Standard Keyless Medium Duty Drill Chuck

1/8-3/4"

For Stationary and Portable Drilling Machines

- Drill chuck for industrial use (medium duty), available with screw fittings for professional portable drilling machines and with taper fittings for stationary drilling machines.
- Automatic fitting for efficient, fast change of tools.
- Self-tightening mechanism automatically increases the grip in proportion to the increase in torque during the drilling and avoids the tool slipping in clockwise rotation.
- Fits tools of up to 20mm (3/4") in diameter.
- Machine fitting Jacobs tapers and UNF thread fittings.

Model No.			Order No.	Price
K08-J2	0-5/16"	2 JT	2690210	
K10-J2	0-3/8"	2 JT	2690211	
K13-J2	1/32-1/2"	2 JT	2690212	
K13-J33	1/32-1/2"	33 JT	2690213	
K13-J6	1/32-1/2"	6 JT	2690214	
K13-1/2	1/32-1/2"	1/2-20	2690215	
K20-J3	13/64-3/4"	3 JT	2690216	



While we show some of the most popular

items, we can supply their entire

range of products; please inquire.

Keyless Heavy Duty Precision Drill Chuck

For Stationary and Portable Drilling Machines

- All KP model drill chucks are 100% inspected to ensure not to exceed a maximum total integrated run-out of 0.0016".
- The self-tightening feature automatically increases clamping force proportional to increased torque to prevent tool shank slippage. This is standard for right-hand rotation applications, left hand rotation is available upon request.



- The KP Series of drill chucks is well suited for use on drill presses with high accuracy: jig bore machines, horizontal and vertical milling machines, and production drilling machines.
- All components of the KP drill chuck series that are exposed to wear have been hardened to maintain accuracy and extend the tool and chuck life.
- Tool holding capacity up to 16mm (5/8") diameter.
- Ranges of 0-3mm and 0-6.7mm made from stainless steel are designed and available upon request.
- Standard mounts available in Jacobs taper and with R8 integrated R8 shank.

Model No.	Capacity	Mount	Order No.	Price
KP65-J1	.012 - 1/4"	1 JT	2690217	
KP100-J2	.2394"	2 JT	2690218	
KP100-J33	.2394"	33 JT	2690219	
KP130-J2	1/32 - 1/2"	2 JT	2690220	
KP130-J33	1/32 - 1/2"	33 JT	2690221	
KP130-J6	1/32 - 1/2"	6 JT	2690222	
KP130-R8	1/32 - 1/2"	R8 Integrated	2690223	
KP160-J6	.11863"	6 JT	2690224	

BALL BEARING SUPER CHUCKS

SERIES 733:

The Jacobs Ball Bearing Super Chuck is specifically engineered for heavy duty, close tolerance production drilling. It is adaptable to a wide range of production drilling equipment, jig borers, milling machines, lathes and radials. Utilizing a ball thrust bearing to reduce friction in the chuck closing mechanism, it permits the application of more gripping force on drill shanks to maximize drilling torque under the most demanding machining conditions.

FEATURES:

- Ball bearing construction maximizes gripping force and drilling accuracy.
- Jaws center-ground for absolute straightness and alignment.
- Jaws specially treated to ensure extended thread life and high gripping surface hardness
- One-piece sleeve eliminates crack between driving teeth often found in other designs.
- Through-hardened sleeve teeth plus hardened nose and keyholes provide outstanding wear resistance.
- Fluted sleeve standard.
- Each chuck 100% inspected for performance and precision.

Tel: 201-518-8461 / Fax: 201-596-3427 650 Huyler St / So. Hackensack, NJ 07606 USA





Model No.	Capacity	Mount Jacobs	Key No.	Order No.	Price
8-1/2N	0 - 1/4	2JT*	K30	30209	
11N	0 - 3/8	2JT	K32	30215	
14N	0 - 1/2	3JT	K3	30221	
16N	1/8 - 5/8	3JT	K3	30227	
18N	1/8 - 3/4	4JT	K4	30233	
20N	3/8 - 1	5JT	K5	30239	

*Short Style

PLAIN BEARING CHUCKS

SERIES 733:



The Jacobs Plain Bearing Chuck is the world's most widely used for medium or heavy-duty portable, bench or floor mounted power tools. This industrial quality chuck, with fully hardened and ground working components, offers exceptionally high accuracy, gripping power and durability. Both heavy and medium duty models are available in a wide range of capacities for use on threaded and taper mounted spindles.

- Heavy and medium Duty models for threaded or taper mounting.
- Jaws center-ground for absolute straightness and alignment.
- Jaws specially treated to ensure extended thread life and high gripping surface hardness.
- One-piece sleeve eliminates crack between driving teeth often found in other designs.
- Through-hardened sleeve teeth plus hardened nose and keyholes provide outstanding wear resistance.
- Each chuck 100% inspected for performance and precision.

TAPER MOUNTED HEAVY DUTY MODEL

Fluted sleeve standard except Model 34-33C, which is smooth and ground.

Model No.	Capacity	Mount Jacobs	Key No.	Weight oz.	Order No.	Price
3A	1/8 - 5/8	3JT	КЗ	32	6223	
3KD	1/8 - 5/8	3JT	K3	33	6228	
3PD	1/8 - 5/8	3JT	K3	33	6230	
34-02	0 - 1/2	2JT	K3	23	14442	
34-06	0 - 1/2	6JT	K3	24	6295	
34-33	0 - 1/2	33JT	K3	23	14445	
34-33C	0 - 1/2	33JT	K3	26	14451	
36	3/16 - 3/4	3JT	K4	45	6309	
36KD(2)	3/16 - 3/4	3JT	K4	44	14865	
36PD (3)	3/16 - 3/4	3JT	K4	45	14866	

- (1) Equipped with locking collar.
- (2) Equipped with positive drive slot.
- (3) Equipped with pin-type positive drive.

TAPER MOUNTED MEDIUM DUTY MODEL

Fluted sleeve standard except Model 0 and 1A, which are smooth and ground.

Model No.	Capacity	Mount Jacobs	Key No.	Weight oz.	Order No.	Price
0	0156	0JT	K0	2	6200	
1A	0 - 1/4	1JT	K1	5	6206	
2A	0 - 3/8	2JT	K2	13	6214	
31-01	0 - 3/8	1JT	K30	8	14697	
31-02	0 - 3/8	2JT	K30	8	14698	
33	0 - 1/2	33JT	K32	16	6279	
3326A	0 - 1/2	.6250(2)	K32	18	6291	
33KD(1)	0 - 1/2	33JT	K32	17	6281	

- (1) Equipped with positive drive slot.
- (2) Straight Mount Diameter.



THREAD MOUNTED HEAVY DUTY MODEL

Fluted sleeve standard on all models.

١
١
١
-

THREAD MOUNTED MEDIUM DUTY MODEL

Fluted sleeve standard except Model 0B 5/16, 1B 3/8, 1B 3/8 AD, and 41BA 3/8-S, which are smooth and ground.

BA models are drilled and countersunk for retaining screw, necessary for reversible tools.

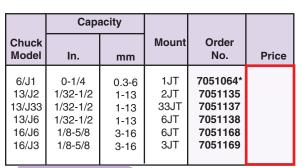
Model No.	Capacity	Mount Thread	Key No.	Weight oz.	Order No.	Price
0B 5/16	0156	5/16 - 24	K0	2	6204	
1B 3/8	0 - 1/4	3/8 - 24	K1	5	6208	
2BA 3/8	0 - 3/8	3/8 - 24	K2	13	6219	
41BA 1/2	0 - 3/8	1/2 - 20	K30	8	31090	
41BA 3/8-S	0 - 3/8	3/8 - 24	K30	8	31138	
41BA 3/8	0 - 3/8	3/8 - 24	K30	8	30728	
33BA 1/2	0 - 1/2	1/2 - 20	K32	17	6287	
33BA 3/8	0 - 1/2	3/8 - 24	K32	17	6283	
3BA 5/8	0 - 1/2	5/8 - 16	K32	17	6289	

PRECISION BALL BEARING, KEYLESS DRILL CHUCKS

SERIES 178:

HEAVY DUTY

- Keyless Drill Chucks are precision devices designed for high accuracy applications on either conventional or CNC machines in drilling, boring & counter-boring operations.
- Tightened and released by hand.
- Chucks have self-tightening feature.



*LIMITED QUANTITY

INDUSTRIAL HIGH PRECISION KEYLESS DRILL CHUCKS

SERIES 733:

Jacobs Industrial Keyless Chucks are high precision devices specifically designed for high accuracy applications on either conventional or CNC equipment. Tightened and released by hand, they permit more rapid tooling changes to increase machining productivity. A self-tightening feature produces significantly higher gripping force to resist tool shank slippage. Precision manufactured and tested to the most exacting quality standards, Jacobs Industrial Keyless Chucks can be counted on for extremely high reliability and durability under the most demanding machining conditions.



Jacobs

FEATURES:

- Each chuck precision tested and furnished with an individualized certification number identifying its specific performance characteristics.
- Self-tightening feature automatically increases gripping force proportional to increased torque to prevent tool shank slippage.
- All components exposed to wear are completely hardened to maintain accuracy and extend chuck life.
- Jacobs taper mount permits use on a wide range of high accuracy drill presses, jig borers, milling machines and production drilling equipment.

Model No.	Capacity	Mount	Order No.	Price
65-J1	0 - 1/4	J1	931121	
80-J2S	0 - 5/16	J2S	9679	
100-J2	0 - 3/8	J2	9681	
100-J33	0 - 3/8	J33	9680	
130-J2	3/64 - 1/2	J2	9683	
130-J33	3/64 - 1/2	J33	9682	
130-J6	3/64 - 1/2	J6	9684	
160-J6	1/8 - 5/8	J6	9685	

Tel: 201-518-8461 / Fax: 201-596-3427 650 Huyler St / So. Hackensack, NJ 07606 USA

KEYLESS DRILL CHUCKS

SERIES 320:





Made to highest precision standards, hardened and ground, with heavy duty ball bearings, resulting in great accuracy and long serviceable life. Drills are held securely, because grip tightens as load increases.

Model No.	Capacity	Taper	Order No.	Price
KDC14	0 - 1/4	J.T.1	7451601	
KDC38	0 - 3/8	J.T. 33	7452402	
KDC121	0 - 1/2	J.T. 33	7453233	
KDC122	0 - 1/2	J.T. 6	7453206	
KDC581	1/8 - 5/8	J.T. 3	7454003	
KDC582	1/8 - 5/8	J.T. 6	7454006	

KEYLESS DRILL CHUCKS

SERIES 801:





The Albrecht Chuck is "The World's Most Accurate Keyless Drill Chuck" and is being widely used today on the finest precision drilling machinery where close tolerance drilling is essential. All working parts are of alloy steel and expertly hardened making the Albrecht an ideal chuck for heavy duty drilling. The Albrecht Chuck is designed for both toolroom and production machinery where accuracy, gripping power and the keyless features are desired and is being widely used today on high accuracy drill presses, jigborers, milling machines and production drilling equipment.

Model 15-JO keyless drill chuck is especially designed for holding small diameter twist drills and has a micrometer graduation on its sleeve to facilitate the changing of the smallest drills. This model has a maximum capacity of 1/16" and a minimum capacity of .008. Users claim that the accuracy and gripping power of this fine chuck greatly reduces twist drill breakage.

	Capacity				
Model No.	In.	mm	Mount	Order No.	Price
15-J0 30-J0 30-J1 50-J1 65-J1 80-J2 100-J33 100-J2 130-J33 130-J2 130-J6 160-J6	0 -1/16 0 -1/8 0 -1/8 0 - 3/16 0 - 1/4 0 - 5/16 0 - 3/8 0 - 3/8 1/32 - 1/2 1/32 - 1/2 1/32 - 5/8	0-1.5 0-3 0-3 0-5 0-6.5 0-8 0-10 0-10 1-13 1-13 3-16	JT0 JT0 JT1 JT1 JT2 JT33 JT2 JT33 JT2 JT33 JT2 JT6 JT6	70010 70020 70030 70040 70050 70060 70070 70080 70090 70100 70110 70120	

WRENCH-LOCK V-FLANGE CHUCKS WITH INTEGRAL SHANK



SERIES 801:

FEATURES:

- Wrench-lock chucks have integral shanks (CAT and BT tapers).
- Wrench-lock chucks incorporate wrer flats for additional tightening force.
- Integral shank design provides for greater accuracy.
- Balanced to 6500 RPM
- Spanner Wrench is included.



Capacity	Shank Type	Wt. Lbs.	Chuck Model	Order No.	Price
1/32-1/2"	CAT 40	4.6	WL130-CAT40	77100	
1/16-5/8"	CAT 40	5.1	WL160-CAT40	77110	
1/16-5/8"	CAT 50	6.2	WL160-CAT50	77120	
1/32-1/2"	BT 40	4.2	WL130-BT40	77160	
1/16-5/8"	BT 40	4.6	WL160-BT40	77170	
1/16-5/8"	BT 50	8.4	WL160-BT50	77180	

PRECISION BALL BEARING KEYLESS DRILL CHUCKS AND INTEGRAL

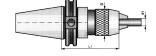
SHANKS

SERIES 178:



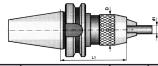


Draw Bar Threads: CAT-40 5/8" - 11 CAT-50 1" - 8



- CAT & BT shanks are produced according to AT3 specification.
- Made of alloy forged steel for long, durable service life.
- Integral shank design is more compact than a combined drill chuck and arbor. It gives greater accuracy and rigidity.
- Keyless operations.
- Self-tightening (clockwise rotation only).

Taper	Сара	city d ₁	D	L ₁	Order	
No.	Inches	mm	Inc	hes	No.	Price
CAT 40	1/32-1/2 1/8-5/8	1 - 13 3 - 16	2 2-1/4	4-15/16 5.12	7187433 7187435	
CAT 50	1/32-1/2 1/8-5/8	1 - 13 3 - 16	2 2-1/4	4-5/16 4.33	7187563 7187565	



Draw Bar Threads: BT-40 M16 x 2

BT-40 M16 x 2 BT-50 M24 x 3

Taper	Сара	city d ₁	D	L,	Order	
No.	in.	mm	Incl	nes	No.	Price
BT 40	1/32-1/2 1/8-5/8	1 - 13 3 - 16	2 2-1/4	3-3/4 3.94	7174433 7174435	
BT 50	1/32-1/2 1/8-5/8	1 - 13 3 - 16	2 2-1/4	4-1/8 4.33	7174563 7174565	

Tel: 201-518-8461 / Fax: 201-596-3427 650 Huyler St / So. Hackensack, NJ 07606 USA

KEYLESS DRILL CHUCKS WITH INTEGRAL R8 SHANK





FEATURES:

- Integral shank design is more compact than a combined chuck and arbor and eliminates the possibility of chuck slippage.
- · Less chance of chuck run-out.
- Integral shank design provides for greater accuracy.
- Balanced.
- Keyless operation.

SERIES 801: ALBRECHT (CLASSIC PLUS)

Χī	ΙĐ	DF	CH'	1
W.	ப	пь	uп	

Capacity	Max RPM	Wt. Lbs.	Chuck Model	Order No.	Price
1/32-1/2" (1-13mm)	7000	2.6	CP130-R8	9973040	
1/8-5/8" (3-16mm)	4000	4.2	CP160-R8	9973090	

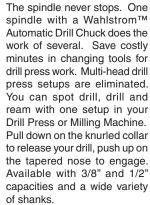
Series 320: VERTEX



Model No.	Capacity	Order No.	Price
Int3-R8	0-1/2" (1-13mm)	3190138	
Int6-R8	1/8-5/8" (3-16)	3190168	

FULLY AUTOMATIC DRILL CHUCKS

SERIES 652:







	3/8" Capacity		1/2" Capacity	
Description	Order No. Price		Order No.	Price
Morse taper shank #1 Morse taper shank #2 Morse taper shank #3 Jacobs female #2 Jacobs female #33 1/2" straight shank 3/4" straight shank R8 shank	6521931 6521932 - 6521934 6521933 6521935 - 6521938		6521941 6521942 6521943 6521940 6521953 6521947 6521948 6521944	

Tel: 201-518-8461 / Fax: 201-596-3427 650 Huyler St / So. Hackensack, NJ 07606 USA





DRILL CHUCK ARBORS

SERIES 318: MEDA - SUPERIOR IMPORT

SERIES 733: JACOBS

Precision ground with hardened tangs.



		ME	DA	JACO	BS			ME	DA	JACO	BS
Morse	Jacobs	Order		Order		Straight	Jacobs	Order		Order	
Taper	Taper	No.	Price	No.	Price	Shank	Taper	No.	Price	No.	Price
1	0	7350100		_		1/2	0	7353200		7348	
	1	7350110		7299		1/2	1	7353201		7349	
	2	7350110		9997300		1/2	2	7353220		7350	
	3	7350130		-		1/2	3	7353230		7351	
l i	33	7350133		9997304		1/2	33	7353233		7354	
1	5	7350150		-		1/2	4	7353240		-	
1	6	7350160		7303		1/2	6	7353260		7353	
2	O	7350200		-		5/8	1	7354010		7355	
2	1	7350210		7306		5/8	2	7354020		7356	
2	2	7350220		7307		5/8	3	7354030		7357	
2	3	7350230		9997308		5/8	33	7354033		7360	
2	33	7350233		9997312		5/8	4	7354040		-	
2	4	7350240		9997309		5/8	6	7354060		7359	
2	5	7350250		-		3/4	1	862115		-	
2	6	7350260		7311		3/4	2	7354820		9997361	
3	1	7350310		7313		3/4	3	7354830		7362	
3	2	7350320		7314		3/4	33	7354833		7365	
3	3	7350330		7315		3/4	4	7354840		-	
3	33	7350333		7319		3/4	6	7354860		7364	
3	4	7350340		9997316		1	1	862117		-	
3	5	7350350		7317		1	2	7356420		-	
3	6	7350360		7318		1	3	7356430		7367	
4	2	7350420		7320		1	33	7356433		-	
4	3	7350430		7321		1	4	7356440		-	
4	33	7350433		7325		1	5	7356450		-	
4	4	7350440		9997322		1	6	7356460		7368	
4	5	7350450		7323		1-1/2	3	7359630		-	
4	6	7350460		7324		1-1/2	4	7359640		-	
5	3	7350530		7327							
5	4	7350540		7328							
5	5	7350550		7329							
5	6	7350560		-							

		MEDA		JACOBS		
Morse Taper	Threaded Mount	Order No.	Price	Order No.	Price	
1 2 2 2	1/2-20 Thread 3/8-24 Thread 1/2-20 Thread 5/8-16 Thread	7351132 7351222 7351232 7351242		- 7345 7346 7347		

		MEDA		JACOBS		
R8 Shank	Jacobs Taper	Order No.	Price	Order No.	Price	
R-8	1	7359810		-		
R-8	2	7359820		7339		
R-8	3	7359830		7340		
R-8	33	7359833		7343		
R-8	4	7359840		7341		
R-8	6	7359860		7342		



DRILL CHUCK ARBORS -NMTB / NST TAPER

SERIES 178:

Taper Shank	Jacobs Taper	Order No.	Price
	J1	7052031	
	J2	7052031*	
30	J3	7052032	
	J33	9052033	
	J6	7052036	
	J2	7052042	
40	J3	7052043	
	J33	9052043	
	J6	7052046	
	J3	7052053	
	J33	9052053	
50	J4	7052054	
	J5	7052055	
	J6	7052056*	





SENSITIVE DRILL FEED

SERIES 318:





- Pictured with optional drill chuck.
- 1/2" straight shank to Jacobs Taper 0.
- Finger sensitive control reduces drill breakage and amount of rejected parts when drilling small holes using high speed machinery.
- Applicable in Mills, Lathes, Drill Presses and Jig Borers.
 For use with any Drill Chucks having a JT0 back.

Order No. 7360000	Price	
-------------------	-------	--